# Density classification performance and ergodicity of the Gacs-Kurdyumov-Levin cellular automaton model IV

J. Ricardo G. Mendonça\*

Escola de Artes, Ciências e Humanidades, Universidade de São Paulo, Rua Arlindo Bettio 1000, Vila Guaraciaba, 03828-000 São Paulo, SP, Brazil

Rolf E. O. Simões<sup>†</sup>

Laboratório Associado de Computação e Matemática Aplicada, Instituto Nacional de Pesquisas Espaciais, Avenida dos Astronautas 1758, Jardim da Granja, 12227-010 São José dos Campos, SP, Brazil

(Received 16 April 2018; published 25 July 2018)

Almost four decades ago, Gacs, Kurdyumov, and Levin introduced three different cellular automata to investigate whether one-dimensional nonequilibrium interacting particle systems are capable of displaying phase transitions, and, as a byproduct, they introduced the density classification problem (the ability to classify arrays of symbols according to their initial density) in the cellular automata literature. Their model II became a well-known model in theoretical computer science and statistical mechanics. The other two models, however, did not receive much attention. Here we characterize the density classification performance of Gacs, Kurdyumov, and Levin's model IV, a four-state cellular automaton with three absorbing states—only two of which are attractive—by numerical simulations. We show that model IV compares well with its sibling model II in the density classification task: the additional states slow down the convergence to the majority state but confer a slight advantage in classification performance. We also show that, unexpectedly, initial states diluted in one of the nonclassifiable states are more easily classified. The performance of model IV under the influence of noise was also investigated, and we found signs of an ergodic-nonergodic phase transition at some small finite positive level of noise, although the evidence is not entirely conclusive. We set an upper bound on the critical point for the transition, if any.

DOI: 10.1103/PhysRevE.98.012135

## I. INTRODUCTION

In 1978, Gacs, Kurdyumov, and Levin (GKL) introduced three different cellular automata (CA), which they called models II, IV, and VI, together with their probabilistic versions (PCA) to investigate whether nonequilibrium interacting particle systems are capable of displaying phase transitions [1,2]. Their goal was to examine the so-called "positive probabilities conjecture," according to which one-dimensional systems with short-range interactions and positive transition probabilities are always ergodic [3–11]. This conjecture has been disproved—much to the awe of the practising community many times since then, with the introduction of several models that have become archetypal models in theoretical computer science and nonequilibrium statistical mechanics [12–29].

As a byproduct of their investigations, GKL introduced the density classification problem in the cellular automata literature. The density classification problem consists in classifying arrays of symbols according to their initial density using local rules, and it is completed successfully if a correct verdict as to which was the initial majority state is obtained in time at most linear in the size of the input array. Density classification is a nontrivial task for CA in which cells interact over finite neighborhoods, because then the cells have to achieve a global consensus cooperating only locally. Ultimately, that means that information should flow through the entire system, be processed by the cells, and not be destroyed or become incoherent in the process-entropy must lose to work, a relevant property in the theoretical analysis of data processing and storage under noise [14–16]. For one-dimensional locally interacting systems of autonomous and memoryless cells, emergence of collective behavior is required in these cases. In this context, GKL model II has been scrutinized extensively as a model system related to the concepts of emergence, communication, efficiency, and connectivity [30–46]. The search for efficient density classifiers is an entire subfield in the theory of cellular automata. The usual candidates are the so-called eroders, a class of CA to which the GKL models belong (see Sec. II). Unfortunately, the general problem of defining or discerning eroders is algorithmically unsolvable [12,22-24]. As such, the proposition and analysis of particular models has always been carried out with great interest. Current trends, advances, and open problems related to the density classification problem are reviewed in [47-49].

In this paper, we characterize the density classification performance of Gacs, Kurdyumov, and Levin's model IV, a four-state cellular automaton with three absorbing states, by numerical simulations. To our knowledge, the model never received a thorough examination of its basic dynamics and properties since its proposition. We show that GKL model IV compares well with its sibling model II in the density classification task, although it takes longer to converge to the

<sup>\*</sup>jricardo@usp.br

<sup>&</sup>lt;sup>†</sup>rolf.simoes@inpe.br

right answer. We also investigate the performance of model IV under the influence of noise, and we show that, most likely, it displays an ergodic-nonergodic transition at some finite small level of noise, although the evidence is not conclusive.

The paper is organized as follows: in Sec. II we introduce the GKL model IV, describe its transition rules, and discuss some of its properties. In Sec. III we describe our numerical simulations and discuss the density classification performance of the model in its deterministic version, including a comparison with GKL model II, while in Sec. IV we examine the behavior of the model under the influence of noise. In Sec. V we summarize our findings and discuss our results. An Appendix displays the complete rule table of GKL model IV.

# II. GACS, KURDYUMOV, AND LEVIN'S CA MODEL IV

Gacs, Kurdyumov, and Levin's model IV (GKL-IV for short) is a four-state CA with state space given by  $\Omega_{\Lambda} = \{ \rightarrow, \leftarrow, \uparrow, \downarrow \}^{\Lambda}$ , with  $\Lambda \subseteq \mathbb{Z}$  a finite array of  $|\Lambda| = L \ge 1$  cells under periodic boundary conditions, and transition function  $\Phi_{IV} : \Omega_{\Lambda} \to \Omega_{\Lambda}$ , which, given the state  $\mathbf{x}^t = (x_1^t, x_2^t, \dots, x_L^t)$ of the CA at instant *t*, determines the state  $x_i^{t+1} = [\Phi_{IV}(\mathbf{x}^t)]_i = \phi_{IV}(x_{i-1}^t, x_i^t, x_{i+1}^t)$  of the CA at instant *t* + 1 by the rules

$$\phi_{\text{IV}}(\to, x_i, x_{i+1}) = \to \text{ if } x_i, x_{i+1} \neq \leftarrow, \quad (1a)$$

$$\phi_{\text{IV}}(x_{i-1}, \to, x_{i+1}) = \begin{cases} \downarrow & \text{if } x_{i-1} \in \{\leftarrow, \uparrow\}, \\ \to & \text{otherwise,} \end{cases}$$
(1b)

 $\phi_{\text{IV}}(x_{i-1}, x_i, x_{i+1}) = \uparrow \text{ if } x_i \in \{\uparrow, \downarrow\} \text{ and rule}$ 

(1a) does not apply. (1c)

Rules (1a)–(1c) are redundant—for example, transitions  $\phi_{IV}(\rightarrow, \rightarrow, \{\rightarrow, \uparrow, \downarrow\})$  are defined by both rules (1a) and (1b) and incomplete, since they define only 42 of the 64 possible transitions. For example, they do not define the important transition  $\phi_{IV}(\leftarrow, \leftarrow, \rightarrow)$ ; see Fig. 5. The missing transitions are determined by the supplemental reflection rule

$$\phi_{\text{IV}}(x_{i-1}, x_i, x_{i+1}) = \phi_{\text{IV}}(x_{i+1}^*, x_i^*, x_{i-1}^*)^*, \quad (2)$$

with  $\rightarrow^* = \leftarrow$ ,  $\leftarrow^* = \rightarrow$ ,  $\uparrow^* = \uparrow$ , and  $\downarrow^* = \downarrow$ . The reflection rule supplements rules (1a)–(1c) in their order of appearance and does not substitute a transition that has already been defined. Since the GKL-IV rules are somewhat unwieldy, we give the complete rule table of the CA in the Appendix.

The rationale behind the GKL-IV rules is that of an "eroder." An eroder CA is capable of erasing "errors" in the initial configuration, which for a density classifier means to erase the symbols of the minority phases. In GKL-IV, this is achieved by the propagation of state  $\rightarrow$  over states  $\uparrow$  and  $\downarrow$  from the left, rule (1a), and of state  $\leftarrow$  over states  $\uparrow$  and  $\downarrow$  from the right, reflection (2) of rule (1a). Rules (1b) and its mirrored symmetric rule along with rule (1c) define two other processes. The first consists in the annihilation of states  $\leftarrow$  and  $\rightarrow$ when they are adjacent; the second process consists in the propagation of state  $\uparrow$  over states  $\rightarrow$  and  $\leftarrow$  from the right and left, respectively. These processes of annihilation and propagation occur by substitution, as they are intermediated by state  $\downarrow$ , which is then converted to state  $\leftarrow$  in the next time step, leading to the continued propagation of state  $\uparrow$ . Overall, these rules promote the propagation of state  $\uparrow$  over states  $\rightarrow$  and  $\leftarrow$ 

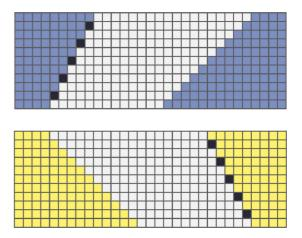


FIG. 1. Dynamics of GKL-IV in two schematic situations exemplifying the eroder mechanism. Time flows downward. Cells are color-coded as yellow  $\equiv \rightarrow$ , purple  $\equiv \leftarrow$ , white  $\equiv \uparrow$ , and black  $\equiv \downarrow$ . Note the difference in the propagation speed of the left and right fronts intermediated by the  $\downarrow$  arrows. The upper configuration will clearly converge to the all  $\leftarrow$  (purple) state, while the lower configuration will converge to the all  $\rightarrow$  (yellow) state.

at half the speed of the inverse propagation of states  $\rightarrow$  and  $\leftarrow$  over state  $\uparrow$ , because of the intermediate step involving state  $\downarrow$ . The only role played by state  $\downarrow$  in the dynamics of GKL-IV is that of delaying the conversion of states  $\rightarrow$  and  $\leftarrow$  into state  $\uparrow$  such that the CA can erode states  $\uparrow$  and  $\downarrow$  within islands of the minority phase toward the stationary configuration of the majority state. Fig. 1 displays the eroder mechanism in action in two schematic situations.

In [2], the authors state that the states  $\rightarrow$  and  $\leftarrow$  are attracting states for models II and IV, further noting that "evidently [models II and IV] do not have other attracting states." It happens, however, that GKL-IV has three absorbing states, as can be seen from the transitions  $\phi(\rightarrow, \rightarrow, \rightarrow) =$  $\rightarrow$ ,  $\phi(\leftarrow,\leftarrow,\leftarrow)=\leftarrow$ , and  $\phi(\uparrow,\uparrow,\uparrow)=\uparrow$ . That the states  $(\rightarrow,\rightarrow,\ldots,\rightarrow)$  and  $(\leftarrow,\leftarrow,\ldots,\leftarrow)$  are attracting is a theorem of GKL [2], revisited in [21]. The state  $(\uparrow,\uparrow,\ldots,\uparrow)$ , despite being absorbing, may not be attracting, since it may not be true that if we disturb it in finitely many places it will recur in finite time. In our simulations on relatively small systems, however, we observed the convergence of the GKL-IV CA to the state  $(\uparrow, \uparrow, \ldots, \uparrow)$  many times. Rough initial estimates indicated that for random, uncorrelated initial configurations in which cells initially get one of the four possible states with equal probabilities, the final configuration converges to  $(\uparrow,\uparrow,\ldots,\uparrow)$  about 1% of the times. We thus asked whether GKL-IV can classify initial configurations with the majority of cells in state  $\uparrow$ , even if it was not designed for the task. As we will see in Sec. III, the answer is almost never.

#### **III. GKL-IV DENSITY CLASSIFICATION PERFORMANCE**

### A. GKL-IV versus GKL-II performance

Let  $N_s$  be the number of cells in the state  $s \in \{\rightarrow, \leftarrow, \uparrow, \downarrow\}$ , with  $N_{\rightarrow} + N_{\leftarrow} + N_{\uparrow} + N_{\downarrow} = L$  the size of the array. Given an initial assignment of the numbers  $N_s$ , the main observables of the CA are the empirical time-dependent number of cells in

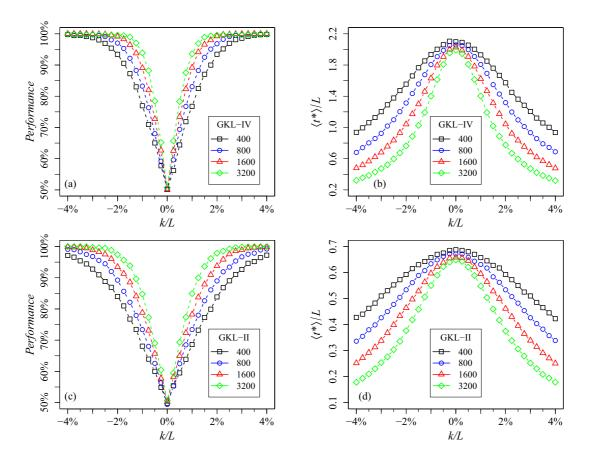


FIG. 2. Density classification performance of GKL-IV and GKL-II, shown for comparison, for CA of lengths L = 400, 800, 1600, and 3200. Parameter  $k = \frac{1}{2}(N_{\rightarrow} - N_{\leftarrow})$  represents the imbalance between the number of cells in states  $\rightarrow$  and  $\leftarrow$  in the initial configuration. Left panels: neither GKL-II nor GKL-IV is a perfect classifier, but GKL-IV performs better. Right panels: average time  $\langle t^* \rangle$  to converge to the stationary state in units of the length of the CA. In this case, GKL-IV performs worse than GKL-II. Data correspond to the performance measured over 10 000 random initial configurations for each given k/L; error bars (±0.5% or less) are of the order of the sizes of the symbols shown.

state s given by

$$N_s(t) = \sum_{i=1}^{L} \delta(x_i^t, s), \qquad (3)$$

where  $\delta(\cdot, \cdot)$  is the Kronecker delta symbol. GKL argued in [2] that in the stationary state either the state  $\rightarrow$  or the state  $\leftarrow$  completely dominates the CA, with the dominance depending on which state,  $\rightarrow$  or  $\leftarrow$ , respectively, prevails in the initial configuration; states  $\uparrow$  and  $\downarrow$  are washed out by the dynamics and do not survive to the stationary state.

We assess the density classification performance of the GKL-IV CA by direct simulations as follows. We set the array size *L* to a multiple of 4 and then assign L/4 randomly chosen cells to each of the states  $\uparrow$  and  $\downarrow$ , L/4 + k cells to state  $\rightarrow$ , and L/4 - k cells to state  $\leftarrow$ , with *k* an integer parameter that can be varied in the range  $-L/4 \le k \le L/4$ . If GKL-IV can classify density, we expect that when k > 0 the stationary state will be the all  $\rightarrow$  state while when k < 0 the stationary state will be the all  $\leftarrow$  state. We then evolve the CA array and track the empirical densities until at some time  $t^*$  either  $N_{\rightarrow}(t^*) = L$  or  $N_{\leftarrow}(t^*) = L$ . If initially k > 0 (k < 0) and the stationary state becomes the all  $\rightarrow$  (all  $\leftarrow$ ) state, then GKL-IV has classified the initial state successfully, otherwise it has failed. We also consider that the CA failed if after 4*L* time steps

the array did not converge to one of those two states, but this did not happen in our simulations. When k = 0, we compute the performance of the GKL-IV array as the number of times that it converges to the all  $\rightarrow$  state. The choice between the all  $\rightarrow$  or the all  $\leftarrow$  states in this case is irrelevant because the GKL-IV rules are reflection-symmetric with respect to these states, and our array is periodic; see Table I. For each given k, the performance of the CA is estimated as the fraction  $\hat{p}$ of correct classifications measured over  $n = 10\,000$  random initial configurations, with standard deviation estimated as  $\sqrt{\hat{p}(1-\hat{p})/n}$ . The results appear in Fig. 2 for CA of lengths L = 400, 800, 1600, and 3200. At the "worst case" of k/L = 0for a CA of L = 400 cells we measured  $\langle n \rangle = 0.503 \pm 0.005$ .

For comparison, results for the sibling GKL model II (GKL-II for short) are also displayed in Fig. 2. GKL-II is a two-state CA that evolves by the following rule [2,21]: if the state  $x_i^t$  of the cell at instant t is +1 (or, equivalently,  $\rightarrow$ ), then at instant t + 1 it takes the state of the majority state of itself and the first and third neighbors to its right, otherwise if the state of the cell at instant t is -1 (or  $\leftarrow$ ), it takes at instant t + 1 the state of the majority state of the same neighborhood but in the opposite direction. In symbols,  $x_i^{t+1} = [\Phi_{II}(\mathbf{x}^t)]_i = \phi_{II}(x_i^t, x_{i+s}^t, x_{i+3s}^t)$ with

$$\phi_{\rm II}(x_i^t, x_{i+s}^t, x_{i+3s}^t) = {\rm maj}(x_i^t, x_{i+s}^t, x_{i+3s}^t)$$
(4)

and  $s = x_i^t = \pm 1$ . The GKL-II rule is not nearest-neighbor but observes a generalization of the reflection rule (2), to wit,  $\phi_{\mathrm{II}}(x_i, x_j, x_k) = \phi_{\mathrm{II}}(x^*_{\sigma(i)}, x^*_{\sigma(j)}, x^*_{\sigma(k)})^*$ , where  $x^* = -x$  and  $\sigma$ is any permutation of i, j, k. The GKL-II automaton achieves 81.6% performance in a test consisting of classifying something between 10<sup>4</sup> and 10<sup>7</sup> random initial configurations of an array of L = 149 (sometimes also 599 and 999) cells close to the "critical density"  $N_{\rightarrow} = 1/2$  [31,34]. Improvements of the GKL-II rule by humans as well as by genetic and coevolution programming techniques were able to upgrade the success rate of GKL-II (under the same evaluation protocol) to 86.0% [34,35]. There are other figures published for the GKL-II and other CA (see, e.g., [32]), but the reader must be aware that the direct comparison of CA performance numbers is not straightforward because of the use of different array lengths, sets of initial configurations, and evaluation/measurement protocols. Some of these numbers and issues are reviewed in [47-49].

Note that, since GKL-IV has four states instead of the two states of GKL-II, one might argue that the proper quantity to be used in the comparison of the two CA would be the relative imbalance between the classifiable states only, which in our case would read  $k/(\frac{2}{4}L) = 2k/L$ . We have adopted, however, the point of view of a "client application" that wants to classify the majority between two possible states with a CA. From this point of view, it does not matter if the CA has two or more states.

We see from Fig. 2 that GKL-IV is not a perfect classifier: for random initial configurations, sometimes it converges to the wrong answer. Otherwise, when the imbalance k/L between the  $\rightarrow$  and the  $\leftarrow$  states in the initial state is larger than  $\sim 2\%$ , the GKL-IV classification performance exceeds 95%, an excellent result. This performance is considerably better than the one for GKL-II, which at k/L = 2% is only about ~85% and reaches the 95% mark only for  $k/L \gtrsim 3\%$ . It should be remarked that the density classification task cannot be achieved without misclassifications by any single locally interacting two-state cellular automaton. Indeed, under the requirement that all the cells of the automaton must converge to the same state as the majority state in the initial configuration, no automata can achieve 100% efficiency [32,34]. These results establish the need for probabilistic rules and imperfect quality measurements.

The panels on the right in Fig. 2 display the time needed to converge to the stationary state as a function of k/L. We see that as the imbalance becomes smaller, the time to converge grows, but it never grows more than linearly with the size of the array. Even for large instances of the problem (large L) in the difficult region  $k/L \ll 1$ , GKL-IV converges fast to the solution. In this regard, however, GKL-II exceeds GKL-IV almost by a factor of 3. It seems that the additional states of GKL-IV provide more "error-correction," while at the same time retarding the convergence to the majority state.

### **B.** Influence of the nonattractive state $(\uparrow, \uparrow, \ldots, \uparrow)$

We found that GKL-IV sometimes converges to the all  $\uparrow$  state, which is also one of its absorbing configurations. For relatively small array sizes and random initial configurations in which each cell starts in one of the four possible states with

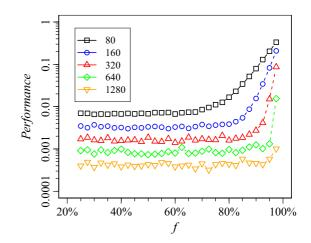


FIG. 3. Density classification performance of GKL-IV with respect to the  $\uparrow$  state for CA of lengths  $80 \le L \le 1280$  and fraction  $0.25 \le f \le 0.975$  of  $\uparrow$  arrows in the initial state. Each point corresponds to an average over 100 000 random initial configurations; error bars are of the order of the symbols shown or smaller (note the logarithmic scale). The stationary state seldom converges to the absorbing state of all  $\uparrow$  states but for the smallest arrays.

equal probability 1/4, we observed that the array converges to the state  $(\uparrow,\uparrow,\ldots,\uparrow)$  approximately 1% of the time. To quantify this behavior, we performed the following numerical experiment: we initially assign a fraction  $\frac{1}{4} \leq f \leq 1$  of the L cells to state  $\uparrow$  and distribute the remaining (1 - f)L cells randomly to the other three possible states—such that  $N_{\uparrow}(0) =$ fL exactly and, on average,  $N_s(0) = \frac{1}{3}(1-f)L$  for each of the other possible states-evolve the dynamics, and observe the approach to stationarity. The results are summarized in Fig. 3. As we can see from that figure, even with as much as 95% of the cells initially in the state  $\uparrow$ , GKL-IV cannot really classify initial states with the majority of cells in the state  $\uparrow$ except for the smallest arrays-and even in these cases, only very badly, at a rate of ~10%. Data suggest that as  $L \nearrow \infty$  the stationary state is never  $(\uparrow, \uparrow, \dots, \uparrow)$  unless f = 1 exactly. The occasional convergence to the stationary state of all  $\uparrow$  arrows is thus a feature of finite small-sized systems.

A closely related question is whether the density of states  $\uparrow$  (and perhaps  $\downarrow$ ) impacts the classification performance of GKL-IV. We assess this impact by measuring the classification performance of GKL-IV as follows: given an initial assignment of fL of cells in state  $\uparrow$ , the remaining (1 - f)L cells are divided between  $\frac{1}{3}(1-f)L$  cells in state  $\downarrow$ ,  $\frac{1}{3}(1-f)L+k$ cells in state  $\rightarrow$ , and  $\frac{1}{3}(1-f)L - k$  cells in state  $\leftarrow$ , with  $\frac{1}{4} \leq f \leq 1$  such that initially  $N_{\uparrow} \geq N_{\downarrow}$ . We then measure the performance of the CA in terms of f and k/L for a fixed L = 3192 (which is close to 3200 but is divisible by 3 and 4). The results appear in Fig. 4. We see that the impact of the number of  $\uparrow$  in the initial state is noticeable, with an unexpected improvement in the density classification performance of GKL-IV at higher densities of  $\uparrow$  arrows in the initial state near the "critical density" k/L = 0. For example, at k/L = 0.25%, the performance of GKL-IV increases from  $\sim 67\%$  at f = 0.3to ~82% at f = 0.8. As the imbalance k/L becomes larger, the performance gain tapers off, but remains measurable. The same phenomenon was observed when the initial state is diluted in  $\downarrow$ 

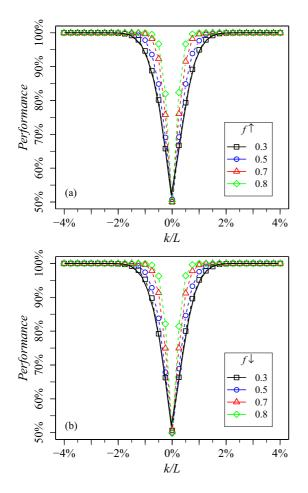


FIG. 4. Density classification performance of GKL-IV in the presence of a fraction f of  $\uparrow$  (upper panel) or  $\downarrow$  (lower panel) states in the initial state for a CA of 3192 cells. Parameter  $k = \frac{1}{2}(N_{\rightarrow} - N_{\leftarrow})$  represents the imbalance between the number of cells in states  $\rightarrow$  and  $\leftarrow$  in the initial configuration. Performance increases with increasing f. The thick solid lines display the performance of GKL-IV with  $N_{\uparrow} = \frac{1}{4}L$  ( $N_{\downarrow} = \frac{1}{4}L$ ), i.e., f = 0.25. Data correspond to average performance over 10 000 random initial configurations for each given f and k/L; error bars ( $\pm 0.5\%$  or less) are of the order of the sizes of the symbols shown.

arrows. In both cases, the performance remains larger than the one measured by the protocol of Sec. III A, which corresponds to  $N_{\uparrow} = \frac{1}{4}L$  (i. e., f = 0.25), displayed in Fig. 4 as thick solid black lines. One possible explanation for this improvement is that upon dilution in a field of  $\uparrow$  or  $\downarrow$  arrows, extended regions of  $\leftarrow$  and  $\rightarrow$  states separated by domain walls of the type  $\leftarrow \leftarrow \rightarrow$  or  $\rightarrow \rightarrow \leftarrow$ —configurations that may lead to misclassifications in the long run; see Fig. 5—hardly form. Other GKL-IV processes certainly play a role in this behavior, although their identification is not immediate.

## IV. THE GKL-IV MODEL UNDER NOISE

A CA with rules depending on a random variable becomes a probabilistic CA (PCA) [12]. Let us denote the probabilistic transition function of the GKL-IV model under noise by  $\Phi_{IV}^{(\alpha)}$ , where the real parameter  $\alpha \in [0,1]$  denotes the level of noise imposed to the dynamics. If  $\alpha = 0$ , GKL-IV becomes the

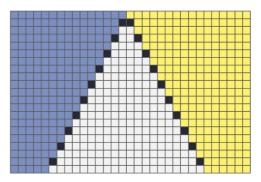


FIG. 5. Schematic configuration displaying a domain wall  $\leftarrow \leftarrow \rightarrow$  (or its reflection  $\leftarrow \rightarrow \rightarrow$ ), which may lead to misclassifications in the long run. Cells are color-coded as in Fig. 1. Higher densities of the otherwise innocuous state  $\uparrow$  (white) dilute such domain walls, slightly improving the density classification performance of GKL-IV.

deterministic CA given by transition rules (1)–(2), otherwise with probability  $\alpha > 0$  the transition rules fail in some specific manner, leading to an evolved state that may be at variance with the one prescribed by the deterministic transition rules. In their paper [2], GKL considered mainly random writing errors: at every time step, with probability  $1 - \alpha$  the transition follows rules (1)–(2) and with probability  $\alpha$  the final state is chosen at random with equal probabilities. In other words, for the GKL-IV model under noise level  $\alpha$ , at every time step the probability of writing the new state to a cell according to the rules is  $(1 - \alpha) + \frac{1}{4}\alpha$ , while the probability of doing it incorrectly is  $\frac{3}{4}\alpha$ .

A PCA is ergodic if it eventually forgets its initial state, meaning that it has a unique invariant measure-a unique probability distribution of states over the configuration space of the model that does not change under the dynamics [12,50-54]. Remarkably, GKL found by means of numerical experiments evidence that GKL-IV may be nonergodic below a certain small level of noise  $\alpha^* \approx 0.05$  [2]. If true, this would provide a counterexample to the positive probabilities conjecture, according to which all one-dimensional PCA with positive rates, short-range interactions, and finite local state space are ergodic. This conjecture is deeply rooted in the theory of Markov processes and has a counterpart in the well-known statistical physics lore that one-dimensional systems do not display phase transitions at finite (T > 0) temperature [13–17]. It took nearly three decades to disprove this conjecture in general [22-24], while counterexamples also appeared in the physics literature [17,25–29]. The roles played by the size of the rule spaces, symmetries, number of absorbing states, irreversibility, and the thermodynamic limit in the phenomenon are still under debate.

## A. Empirical stationary density

Little is known about the ergodicity of GKL-IV beyond the loose estimate  $\alpha^* \approx 0.05$  mentioned in [2], in contrast with the same problem for GKL-II [21–24,45]. To improve this situation, we performed relatively large simulations of GKL-IV under noise to verify whether there may be some sort of ergodic-nonergodic transition upon the variation of  $\alpha$ .

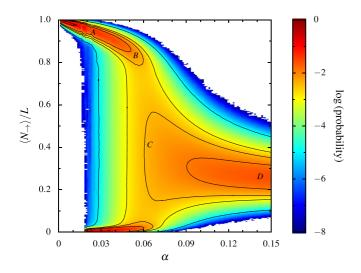


FIG. 6. Density plot and level curves of the probability density of the majority state in the stationary state of the GKL-IV PCA under noise for an array of L = 400 cells. For each of the 150 levels of noise  $0 < \alpha \le 0.15$  (in steps of  $\Delta \alpha = 0.001$ ), the probability density histogram was obtained from 100 million samples. The letters mark the points A (0.012,0.95), B (0.05,0.84), C (0.065,0.40), and D (0.14,0.25).

Our simulations ran as follows. For a given level of noise  $\alpha$ , we initialize a PCA of length L = 400 with all cells in the state  $\rightarrow$ , relax the initial state for 4L time steps, and start sampling the number  $N_{\rightarrow}$  of cells in the state  $\rightarrow$  in the PCA every five time steps. We choose 4L for the initial relaxation time because without noise GKL-IV converges to the absorbing state from an arbitrary initial configuration in  $\sim 2L$  time steps maximum; see Fig. 2. The choice of 4L time steps for relaxation seems reasonable, since we are already starting from an absorbing configuration. We collected 100 million samples of the stationary state for each level of noise in the range  $0 < \alpha \leq 0.15$  in steps of  $\Delta \alpha = 0.001$  and the results are displayed as a probability density plot in Fig. 6. Each vertical line (fixed  $\alpha$ ) in Fig. 6 is a histogram of bin size 1/L and unit area. Note that the lack of points scattered near  $\langle N_{\rightarrow} \rangle / L = 1$  except for the smallest values of  $\alpha$  in Fig. 6 corroborates ex post the choice of 4L time steps for the initial relaxation time. In fact, the initial relaxation time is utterly irrelevant-the worst that it can do is to contribute a couple of hundred "bad samples" to the set of 100 million samples for each value of  $\alpha$ .

Figure 6 clearly displays the two extreme behaviors expected of the noisy GKL-IV. When  $\alpha = 0$ , the distribution of  $\langle N_{\rightarrow} \rangle / L$  is a zero-width distribution concentrated at 1. At the other extreme, when the level of the noise is high, in our case  $\alpha \gtrsim 0.12$ , all the states become equiprobable and the density  $\langle N_{\rightarrow} \rangle / L$  concentrates around 1/4 with a more or less symmetric distribution that becomes sharper as  $\alpha$  increases. The difficult question is whether there is a finite positive  $\alpha^* > 0$  such that the noisy GKL-IV is ergodic above  $\alpha^*$  and nonergodic below it. Figure 6 indicates that the probability distribution of  $\langle N_{\rightarrow} \rangle / L$  becomes bimodal at  $\alpha \approx 0.05$ , with one peak concentrated near the majority of states  $\rightarrow$  and the other peak near the majority of states  $\leftarrow$ , becoming narrower

as  $\alpha \searrow 0$ . We also see that flipping between the two majority phases ceases completely at  $\alpha \approx 0.016$ , at least within the span of  $5 \times 10^8$  time steps for each given  $\alpha$  of our simulations. These seem to indicate that the noisy GKL-IV may be nonergodic for some finite  $\alpha \le 0.016$ .

Figure 7 depicts typical space-time diagrams of the noisy GKL-IV with L = 400 cells for some selected levels of noise. In diagram A ( $\alpha = 0.012$ , upper left corner), the state of the PCA just fluctuates about the majority state of  $\rightarrow$  to which it would have converged if it were not for the noise. Small islands of contiguous  $\uparrow$  (white) states that form could in principle foster the spread of the minority state  $\leftarrow$  (purple), but these islands are too small and short-lived to make any difference. Ergodicity at this level of noise would imply that an island of the minority phase [or of the  $\uparrow$  (white) state] large enough to thrive in the background of the majority phase and noise can form randomly—an exceedingly unlikely event. The overall result is a spotted spatiotemporal pattern of the majority state that on average occupies  $\sim$ 95% of the cells.

As the noise  $\alpha$  increases, larger islands of  $\uparrow$  (white) states form and the states  $\rightarrow$  (yellow) and  $\leftarrow$  (purple) tend to coexist for longer periods. In diagram B ( $\alpha = 0.05$ , upper right corner of Fig. 7), we see larger islands of  $\uparrow$  (white) states allowing  $\leftarrow$  (purple) states to spread to the left until being annihilated. Eventually, however, those sliders meet to form bigger ones, survive for longer periods, and become the majority state. Such an event was captured in diagram C ( $\alpha = 0.065$ , lower left corner of Fig. 7). Note how the majority of states  $\rightarrow$  (yellow) in the top of the diagram is superseded by the  $\leftarrow$  (purple) states after some time; at the bottom of diagram C the  $\leftarrow$ (purple) states occupy  $\sim 60\%$  of the cells. The "border" at the picture is a remainder of the initial condition; if we followed the evolution of the PCA for a little longer, we would see a more homogeneous mixture of states. The PCA has flipped between two majority phases, an indication that at  $\alpha = 0.065$ it is ergodic.

Finally, under the presence of strong noise, the PCA loses almost all structure except very locally and for short times. This can be seen in diagram D ( $\alpha = 0.14$ , lower right corner of Fig. 7). Although islands of the attractive states  $\rightarrow$  (yellow) and  $\leftarrow$  (purple) endure more than islands of the other two states [and this is particularly true of the  $\downarrow$  (black) states], on average all four states are present approximately in the same amount. Note, in Fig. 6, how the stationary probability density at *C* still displays a bimodal profile, while at *D* it is clearly a single-peaked distribution centered at  $\sim 1/4$ .

## **B.** Flipping times

It is possible to qualitatively spot an ergodic phase by the analysis of the flipping times between the different stationary configurations of the model. The idea is that this quantity diverges as "potential barriers" grow between the metastable configurations of the system as it gets larger, with the system getting trapped deeper and deeper inside one configuration until ultimately ergodicity is broken in the limit of a system of infinite length. Based on an analogy between the flipping time  $\tau(L,\alpha)$  between the majority phases of a PCA of *L* cells subject to noise level  $\alpha$  and the correlation length  $\xi_{\parallel}(L,T)$  of a 2D equilibrium interacting classical spin model of linear size *L* 




FIG. 7. Sample runs of GKL-IV (L = 400 cells) under noise in the stationary state; time flows downward. In left-to-right, top-to-bottom order, the space-time diagrams correspond to typical configurations found around the loci A, B, C, and D indicated in Fig. 6. Color coding reads as in Fig. 1, namely yellow  $\equiv \rightarrow$ , purple  $\equiv \leftarrow$ , white  $\equiv \uparrow$ , and black  $\equiv \downarrow$ . Note how white regions of  $\uparrow$  states tend to cluster, while black regions (mostly just isolated spots) of  $\downarrow$  states straggle throughout.

at temperature T (see [21,28,29,45,55] for details), we expect that

$$\tau(L,\alpha) \sim \exp[u(L,\alpha)]. \tag{5}$$

A nonergodic dynamics implies that  $\tau(L,\alpha)$  diverges as  $L \nearrow \infty$ , while for an ergodic dynamics  $u(L,\alpha)$  remains bounded in L, signaling that the PCA forgets about its initial condition in finite time, wandering over the entire configuration space and making the invariant measure unique. Clearly, for GKL-IV,  $\tau(L,\alpha)$  must diverge at  $\alpha = 0$ . Based on these observations, in a nonergodic phase we must have, to first order,  $u(L,\alpha) \sim b(L)/\alpha$  for  $\alpha \searrow 0$  and fixed L and  $u(L,\alpha) \sim c(\alpha)L$  for fixed  $\alpha$  and  $L \nearrow \infty$ , where b(L) and  $c(\alpha)$  are bounded functions of their arguments.

We measured  $\tau(L,\alpha)$  for the noisy GKL-IV as follows. For a given level of noise  $\alpha$ , we initialize the PCA with all cells in the state  $\rightarrow$  and run the dynamics until a state with the majority of cells in the state  $\leftarrow$  is observed ( $N_{\leftarrow}(\tau) > L/2$ ), signaling that the PCA transposed the "potential barrier." We choose the initial configuration with all cells in the state  $\rightarrow$  because, being an attractive and absorbing state, it provides the "worst-case scenario" if the PCA has to reach a configuration with a majority of  $\leftarrow$ . We then obtain the flipping time  $\tau(L,\alpha)$  for each given L and  $\alpha$  as an average over 1000 such hitting times. In our simulations,  $80 \le L \le 400$  and  $0.024 \le \alpha \le 0.100$ . We did not take measurements under  $\alpha \le 0.02$  because it would take several thousand hours (months, literally) of CPU time on modern workstations to obtain one point. Note that we write low-level C code to run the simulations, and that even the pseudo-random-number generator was thought out to run as fast as possible (we employ Vigna's superb xoroshiro128+ generator [56]). The relatively small L also allows us to investigate the flipping times without having to wait too much to observe the flips. Our results appear in Figs. 8 and 9.

The behavior of  $\tau(L,\alpha)$  with  $\alpha$  seems to indicate that the PCA is nonergodic at least up to  $\alpha \leq 0.05$ . Otherwise, we do not observe any sign of divergence of  $\tau(L,\alpha)$  with increasing L up to L = 400 and down to  $\alpha = 0.025$ , indicating that the PCA is likely to be ergodic in these regions of parameters. The best that we can do with these mixed signals, then, is to combine the bound  $\alpha^* \leq 0.025$  provided by the behavior of  $\tau(L,\alpha)$  with L together with the bound  $\alpha^* \lesssim 0.016$  provided

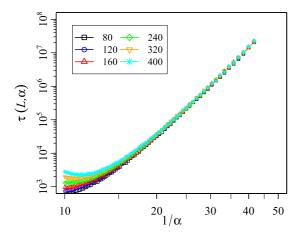


FIG. 8. The flipping times  $\tau(L,\alpha)$  (*L* fixed) grow exponentially as the PCA dynamics becomes less noisy, clearly diverging as  $\alpha \searrow 0$ .

by Fig. 6 to set an upper bound on the critical level of noise separating the ergodic from the nonergodic phase of GKL-IV, if any, at  $\alpha^* \approx 0.016$ .

# V. SUMMARY AND CONCLUSIONS

We found that the GKL-IV model performs well in the density classification problem, with a performance comparable with that of the more well-known model GKL-II. In fact, GKL-IV performs slightly better at the task, even having more states to deal with. The additional states  $\uparrow$  and  $\downarrow$  enable GKL-IV to annihilate isolated  $\leftarrow$  and  $\rightarrow$  states and create local islands of majority states  $\uparrow$  and  $\downarrow$  that are then eroded from the boundaries by means of transitions involving the states  $\leftarrow$  and  $\rightarrow$  that propagate twice as fast as the former processes, thus leading the CA to converge to the majority state among these states. Its somewhat elaborate eroder mechanism turns out to be very effective. Surprisingly, we also found in Sec. III B that dilution of the state to be classified by random insertion of  $\uparrow$  or ↓ states enhances the performance of GKL-IV. This suggests a procedure to boost the performance of the CA in more difficult situations of small imbalance between the number of states  $\leftarrow$ 

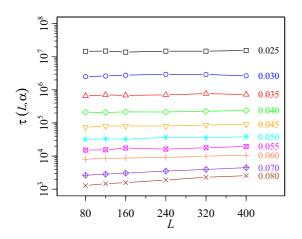


FIG. 9. Behavior of  $\tau(L,\alpha)$  with the system size L (fixed  $\alpha$ ). While  $\tau(L,\alpha)$  clearly diverges as  $\alpha \searrow 0$ , it does not diverge as L grows at least down to  $\alpha = 0.025$ .

and  $\rightarrow$ : enlarge the CA array (say, by 50%) with randomly inserted  $\uparrow$  arrows, at the cost of increased time to complete the classification. On the negative side, GKL-IV takes longer (almost three times more; see Fig. 2) to reach consensus. If performance is to be preferred over speed, however, than GKL-IV is a better classifier that GKL-II at only a moderate increase in runtime.

We also investigated the performance of GKL-IV under the influence of noise and found signs of an ergodic-nonergodic phase transition at some small finite positive level of noise. Indeed, from Fig. 6 we see that the stationary density of  $\rightarrow$ states clearly becomes bimodal below  $\alpha \approx 0.05$ , indicating that GKL-IV apparently becomes nonergodic for levels of noise below this value, but the exact location of  $\alpha^*$  is not very clear from that figure. The behavior of the flipping times  $\tau(L,\alpha)$  displayed in Figs. 8 and 9 also indicates that GKL-IV is probably nonergodic for  $\alpha < 0.05$ , although the behavior of this quantity with the system size L indicates that the system is ergodic at least down to  $\alpha \approx 0.025$ . Combining these somewhat conflicting pieces of information together with the fact that flipping between the two majority phases ceases completely about  $\alpha \approx 0.016$ , the best that we can do is to set  $\alpha^* \leq 0.016$  as an upper bound on the critical point for a putative ergodic-nonergodic phase transition of GKL-IV. Note that estimates of  $\alpha^*$  from Figs. 6, 8, and 9 are affected by the finite size of the system and the finite time of the simulations. Our data indicate that the noisy GKL-IV may be nonergodic, but they are not conclusive; larger systems simulated for longer periods could tell better.

In [2] the authors advanced the idea that the noisy GKL-IV (as well as its siblings GKL-II and GKL-VI) is "quasinonergodic," in the sense that while the models are ergodic for any  $\alpha > 0$ , convergence to the unique invariant measure is extremely slow. The behavior displayed by  $\langle N_{\rightarrow} \rangle / L$  and  $\tau(L,\alpha)$ in Figs. 6, 8 and 9 supports this idea. It should be remarked that while the ergodicity of one-dimensional deterministic CA is in general undecidable, most PCA are believed to be ergodic, with the notable exception of Gacs' very complicated (and still controversial) counterexample [22–24,50–54]. We established an upper bound on the critical level of noise of GKL-IV above which it becomes ergodic. Whether this critical level is smaller or zero remains an open question.

The GKL-II and, principally, GKL-IV CA and PCA deserve more analytical studies. We believe that already at the level of single-cell mean-field approximation [57,58], the equations may reveal an interesting structure. In the same vein, a study of the spreading of damage [59,60] in the GKL-II and IV PCA may help to clarify the rate of convergence of the dynamics to the stationary states and help to understand CA and PCA that are able to classify density.

### ACKNOWLEDGMENTS

We thank Peter Gacs (BU) for useful correspondence, library specialist Angela K. Gruendl (UIUC) for excellent service in providing a copy of Ref. [3], and Yeva Gevorgyan (USP) for help with the literature in Russian. This work was partially supported by FAPESP (Brazil) under Grant No. 2015/21580-0 (JRGM) and CNPq (Brazil) through Ph.D. Grant No. 140684/2016-6 (REOS).

$(x_{i-1}, x_i, x_{i+1})$	$x'_i$	Rule	$(x_{i-1}, x_i, x_{i+1})$	$x'_i$	Rule	$(x_{i-1}, x_i, x_{i+1})$	$x'_i$	Rule	$(x_{i-1}, x_i, x_{i+1})$	$x'_i$	Rule
$\overline{(\rightarrow,\rightarrow,\rightarrow)}$	$\rightarrow$	( <b>1</b> a)	$(\rightarrow,\uparrow,\rightarrow)$	$\rightarrow$	(1a)	$(\rightarrow, \leftarrow, \rightarrow)$	$\downarrow$	(1b)*	$(\rightarrow,\downarrow,\rightarrow)$	$\rightarrow$	( <b>1</b> a)
$( ightarrow, ightarrow,\uparrow)$	$\rightarrow$	( <b>1a</b> )	$(\rightarrow,\uparrow,\uparrow)$	$\rightarrow$	( <b>1a</b> )	$( ightarrow, \leftarrow, \uparrow)$	$\downarrow$	( <mark>1b</mark> )*	$( ightarrow,\downarrow,\uparrow)$	$\rightarrow$	( <b>1</b> a)
( ightarrow, ightarrow, ightarrow)	$\rightarrow$	( <b>1b</b> )	$(\rightarrow,\uparrow,\leftarrow)$	$\uparrow$	( <b>1c</b> )	( ightarrow,  ightarrow,  ightarrow)	$\leftarrow$	( <b>1b</b> )*	$( ightarrow,\downarrow, ightarrow)$	↑	( <b>1c</b> )
$( ightarrow, ightarrow,\downarrow)$	$\rightarrow$	( <b>1a</b> )	$( ightarrow,\uparrow,\downarrow)$	$\rightarrow$	( <b>1a</b> )	$( ightarrow, \leftarrow, \downarrow)$	$\leftarrow$	( <b>1b</b> )*	$( ightarrow,\downarrow,\downarrow)$	$\rightarrow$	( <b>1a</b> )
$(\uparrow, \rightarrow, \rightarrow)$	$\downarrow$	( <b>1b</b> )	$(\uparrow,\uparrow,\rightarrow)$	$\uparrow$	( <b>1c</b> )	$(\uparrow,\leftarrow,\rightarrow)$	$\downarrow$	( <mark>1b</mark> )*	$(\uparrow,\downarrow,\rightarrow)$	↑	( <b>1c</b> )
$(\uparrow, \rightarrow, \uparrow)$	$\downarrow$	( <b>1b</b> )	$(\uparrow,\uparrow,\uparrow)$	$\uparrow$	( <b>1c</b> )	$(\uparrow, \leftarrow, \uparrow)$	$\downarrow$	( <mark>1b</mark> )*	$(\uparrow,\downarrow,\uparrow)$	↑	( <b>1c</b> )
$(\uparrow, \rightarrow, \leftarrow)$	$\downarrow$	( <b>1b</b> )	$(\uparrow,\uparrow,\leftarrow)$	$\leftarrow$	( <mark>1a</mark> )*	$(\uparrow,\leftarrow,\leftarrow)$	$\leftarrow$	( <mark>1a</mark> )*	$(\uparrow,\downarrow,\leftarrow)$	$\leftarrow$	( <mark>1a</mark> )*
$(\uparrow, \rightarrow, \downarrow)$	$\downarrow$	( <b>1b</b> )	$(\uparrow,\uparrow,\downarrow)$	$\uparrow$	( <b>1c</b> )	$(\uparrow,\leftarrow,\downarrow)$	$\leftarrow$	( <b>1b</b> )*	$(\uparrow,\downarrow,\downarrow)$	↑	( <b>1c</b> )
$(\leftarrow,\rightarrow,\rightarrow)$	$\downarrow$	( <b>1b</b> )	$(\leftarrow,\uparrow,\rightarrow)$	$\uparrow$	( <b>1c</b> )	$(\leftarrow,\leftarrow,\rightarrow)$	$\downarrow$	( <b>1b</b> )*	$(\leftarrow,\downarrow,\rightarrow)$	↑	( <b>1c</b> )
$(\leftarrow,\rightarrow,\uparrow)$	$\downarrow$	( <b>1b</b> )	$(\leftarrow,\uparrow,\uparrow)$	$\uparrow$	( <b>1c</b> )	$(\leftarrow,\leftarrow,\uparrow)$	$\downarrow$	( <b>1b</b> )*	$(\leftarrow,\downarrow,\uparrow)$	$\uparrow$	( <b>1c</b> )
$(\leftarrow,\rightarrow,\leftarrow)$	$\downarrow$	( <b>1b</b> )	$(\leftarrow,\uparrow,\leftarrow)$	$\leftarrow$	( <mark>1a</mark> )*	$(\leftarrow,\leftarrow,\leftarrow)$	$\leftarrow$	( <mark>1a</mark> )*	$(\leftarrow,\downarrow,\leftarrow)$	$\leftarrow$	( <mark>1a</mark> )*
$(\leftarrow,\rightarrow,\downarrow)$	$\downarrow$	( <b>1b</b> )	$(\leftarrow,\uparrow,\downarrow)$	$\uparrow$	( <b>1c</b> )	$(\leftarrow,\leftarrow,\downarrow)$	$\leftarrow$	( <b>1b</b> )*	$(\leftarrow,\downarrow,\downarrow)$	$\uparrow$	( <b>1c</b> )
$(\downarrow, \rightarrow, \rightarrow)$	$\rightarrow$	( <b>1b</b> )	$(\downarrow,\uparrow, ightarrow)$	$\uparrow$	( <b>1c</b> )	$(\downarrow,\leftarrow,\rightarrow)$	$\downarrow$	( <b>1b</b> )*	$(\downarrow,\downarrow,\rightarrow)$	$\uparrow$	( <b>1c</b> )
$(\downarrow, \rightarrow, \uparrow)$	$\rightarrow$	( <b>1b</b> )	$(\downarrow,\uparrow,\uparrow)$	↑	( <b>1c</b> )	$(\downarrow,\leftarrow,\uparrow)$	$\downarrow$	( <b>1b</b> )*	$(\downarrow,\downarrow,\uparrow)$	↑	( <b>1c</b> )
$(\downarrow, \rightarrow, \leftarrow)$	$\rightarrow$	( <b>1b</b> )	$(\downarrow,\uparrow,\leftarrow)$	$\leftarrow$	( <mark>1a</mark> )*	$(\downarrow,\leftarrow,\leftarrow)$	$\leftarrow$	( <mark>1a</mark> )*	$(\downarrow,\downarrow,\leftarrow)$	$\leftarrow$	( <b>1a</b> )*
$(\downarrow, \rightarrow, \downarrow)$	$\rightarrow$	(1b)	$(\downarrow,\uparrow,\downarrow)$	$\uparrow$	( <b>1</b> c)	$(\downarrow,\leftarrow,\downarrow)$	$\leftarrow$	(1b)*	$(\downarrow,\downarrow,\downarrow)$	$\uparrow$	( <b>1c</b> )

TABLE I. GKL-IV rule table. When a transition is defined by more than one rule, only the first rule that defines it is listed. Transitions defined by a reflected rule have the respective rule marked by an asterisk.

#### APPENDIX: COMPLETE GKL-IV RULE TABLE

We had to tinker a bit with GKL-IV before getting its rule table right, so we share the result of our labor here. Table I displays all the elementary transitions of GKL-IV according to rules (1a)–(1c) supplemented by their reflections (2) as described in Sec. II.

- G. L. Kurdyumov, An example of a nonergodic homogeneous one-dimensional random medium with positive transition probabilities, Sov. Math. Dokl. 19, 211 (1978).
- [2] P. Gach, G. L. Kurdyumov, and L. A. Levin, One-dimensional uniform arrays that wash out finite islands, Probl. Inf. Transm. 14, 223 (1978).
- [3] N. B. Vasil'ev, R. L. Dobrushin, and I. I. Pyatetski-Shapiro, Markov processes on an infinite product of discrete spaces, in *Soviet-Japanese Symposium on Probability Theory, Khabarovsk, USSR, 1969* (Akad. Nauk SSSR, Novosibirsk, 1969), Vol. 2: Soviet Contributions, pp. 3–30 (in Russian).
- [4] N. B. Vasil'ev, M. B. Petrovskaya, and I. I. Pyatetskii-Shapiro, Modelling of voting with random error, Automat. Remote Control 30, 1639 (1970).
- [5] L. N. Vaserstein, Markov processes over denumerable products of spaces, describing large systems of automata, Probl. Inf. Transm. 5, 47 (1969).
- [6] A. V. Kuznetsov, Information storage in a memory assembled from unreliable components, Probl. Inf. Transm. 9, 254 (1973).
- [7] O. N. Stavskaya, Gibbs invariant measures for Markov chains on finite lattices with local interaction, Math. USSR Sbornik 21, 395 (1973).
- [8] A. L. Toom, Nonergodic multidimensional system of automata, Probl. Inf. Transm. 10, 239 (1974).
- [9] O. N. Stavskaya, Sufficient conditions for the uniqueness of a probability field and estimates for correlations, Math. Not. Acad. Sci. USSR 18, 950 (1975).
- [10] B. S. Cirel'son, Reliable storage of information in a system of unreliable components with local interactions, in *Locally*

Interacting Systems and their Application in Biology, Proc. School-Seminar on Markov Interaction Processes in Biology, Pushchino, USSR, 1976, edited by R. L. Dobrushin, V. I. Kryukov, and A. L. Toom, LNM 653 (Springer, New York, 1978), pp. 15–30.

- [11] A. L. Toom, Stable and attractive trajectories in multicomponent systems, in *Advances in Probability Vol. 6*, edited by R. L. Dobrushin and Ya. G. Sinai (Marcel Dekker, New York, 1980), pp. 549–576.
- [12] A. L. Toom, N. B. Vasilyev, O. N. Stavskaya, L. G. Mityushin, G. L. Kurdyumov, and S. A. Pirogov, Discrete local Markov systems, in *Stochastic Cellular Systems: Ergodicity, Memory, Morphogenesis*, edited by R. L. Dobrushin, V. I. Kryukov, and A. L. Toom (Manchester University Press, Manchester, 1990), pp. 1–182.
- [13] R. Holley and D. W. Stroock, In one and two dimensions, every stationary measure for a stochastic Ising model is a Gibbs state, Commun. Math. Phys. 55, 37 (1977).
- [14] C. H. Bennett and G. Grinstein, Role of Irreversibility in Stabilizing Complex and Nonergodic Behavior in Locally Interacting Discrete Systems, Phys. Rev. Lett. 55, 657 (1985).
- [15] C. H. Bennett, Dissipation, anisotropy, and the stabilization of computationally complex states of homogeneous media, Physica A 163, 393 (1990).
- [16] G. Grinstein, Can complex structures be generically stable in a noisy world? IBM J. Res. Dev. 48, 5 (2004).
- [17] J. A. Cuesta and A. Sánchez, General non-existence theorem for phase transitions in one-dimensional systems with short range interactions, and physical examples of such transitions, J. Stat. Phys. 115, 869 (2004).

- [18] G. Grinstein and C. Jayaprakash, Statistical Mechanics of Probabilistic Cellular Automata, Phys. Rev. Lett. 55, 2527 (1985).
- [19] A. Georges and P. Le Doussal, From equilibrium spin models to probabilistic cellular automata, J. Stat. Phys. 54, 1011 (1989).
- [20] J. L. Lebowitz, C. Maes, and E. R. Speer, Statistical mechanics of probabilistic cellular automata, J. Stat. Phys. 59, 117 (1990).
- [21] P. Gonzaga de Sá and C. Maes, The Gacs-Kurdyumov-Levin automaton revisited, J. Stat. Phys. 67, 507 (1992).
- [22] P. Gács, Reliable computation with cellular automata, J. Comput. Syst. Sci. 32, 15 (1986).
- [23] P. Gács, Reliable cellular automata with self-organization, J. Stat. Phys. 103, 45 (2001).
- [24] L. F. Gray, A reader's guide to Gács's 'positive rates' paper, J. Stat. Phys. 103, 1 (2001).
- [25] M. R. Evans, D. P. Foster, C. Godreche, and D. Mukamel, Spontaneous Symmetry Breaking in a One Dimensional Driven Diffusive System, Phys. Rev. Lett. 74, 208 (1995).
- [26] M. R. Evans, Y. Kafri, H. M. Koduvely, and D. Mukamel, Phase Separation in One-Dimensional Driven Diffusive Systems, Phys. Rev. Lett. 80, 425 (1998).
- [27] M. R. Evans, Phase transitions in one-dimensional nonequilibrium systems, Braz. J. Phys. 30, 42 (2000).
- [28] A. Rákos and M. Paessens, Ergodicity breaking in onedimensional reaction-diffusion systems, J. Phys. A 39, 3231 (2006).
- [29] A. Rákos, M. Paessens, and G. M. Schütz, Broken ergodicity in driven one-dimensional particle systems with short-range interaction, Markov Proc. Rel. Fields 12, 309 (2006).
- [30] M. Mitchell, P. T. Hraber, and J. P. Crutchfield, Revisiting the edge of chaos: Evolving cellular automata to perform computations, Complex Syst. 7, 89 (1993).
- [31] J. P. Crutchifeld and M. Mitchell, The evolution of emergent computation, Proc. Natl. Acad. Sci. USA 92, 10742 (1995).
- [32] M. Land and R. K. Belew, No Perfect Two-State Cellular Automata for Density Classification Exists, Phys. Rev. Lett. 74, 5148 (1995).
- [33] H. Fukś, Solution of the density classification problem with two cellular automata rules, Phys. Rev. E 55, R2081 (1997).
- [34] M. Sipper, M. S. Capcarrere, and E. Ronald, A simple cellular automaton that solves the density and ordering problems, Int. J. Mod. Phys. C 9, 899 (1998).
- [35] H. Juillé and J. B. Pollack, Coevolving the "ideal" trainer: Application to the discovery of cellular automata rules, in *Genetic Programming 1998*, Proc. Third Annual Genetic Programming Conference, 1998, University of Wisconsin, Madison, edited by J. R. Koza, W. Banzhaf, K. Chellapilla, M. Dorigo, D. B. Fogel, M. H. Garzon, D. E. Goldberg, H. Iba, and L. Riolo (Morgan Kaufmann, San Francisco, 1998), pp. 519–527.
- [36] B. Mesota and C. Teuscherb, Deducing local rules for solving global tasks with random Boolean networks, Physica D 211, 88 (2005).
- [37] A. A. Moreira, A. Mathur, D. Diermeier, and L. A. N. Amaral, Efficient system-wide coordination in noisy environments, Proc. Natl. Acad. Sci. USA 101, 12085 (2004).
- [38] M. Mitchell, Computation in cellular automata: A selected review, in *Non-Standard Computation*, edited by T. Gramß,

S. Bornholdt, M. Groß, M. Mitchell, and T. Pellizzari (Wiley-VCH, Weinheim, 2005), pp. 95–140.

- [39] S. M. D. Seaver, A. A. Moreira, M. Sales-Pardo, R. D. Malmgren, D. Diermeier, and L. A. N. Amaral, Micro-bias and macroperformance, Eur. Phys. J. B 67, 369 (2009).
- [40] R. Briceño, P. M. de Espanés, A. Osses, and I. Rapaport, Solving the density classification problem with a large diffusion and small amplification cellular automaton, Physica D 261, 70 (2013).
- [41] C. Stone and L. Bull, Evolution of cellular automata with memory: The density classification task, BioSystems 97, 108 (2009).
- [42] D. Regnault, Proof of a phase transition in probabilistic cellular automata, in *Developments in Language Theory–DLT 2013*, Proc. 17th International Conference, Marne-la-Vallée, France, 2013, edited by M.-P. Beal and O. Carton, LNCS 7907 (Springer, Berlin, 2013), pp. 433–444.
- [43] S. Taati, Restricted density classification in one dimension, in *Cellular Automata and Discrete Complex Systems–AUTOMATA* 2015, Proc. 21st IFIP WG 1.5 International Workshop, Turku, Finland, 2015, edited by J. Kari, LNCS 9099 (Springer, Berlin, 2015), pp. 238–250.
- [44] J. R. G. Mendonça, Monte Carlo investigation of the critical behavior of Stavskaya's probabilistic cellular automaton, Phys. Rev. E 83, 012102 (2011).
- [45] J. R. G. Mendonça, Sensitivity to noise and ergodicity of an assembly line of cellular automata that classifies density, Phys. Rev. E 83, 031112 (2011).
- [46] B. Wolnik, M. Dembowski, W. Bołt, J. M. Baetens, and B. De Baets, Density-conserving affine continuous cellular automata solving the relaxed density classification problem, J. Phys. A 50, 345103 (2017).
- [47] N. Fatès, Stochastic cellular automata solutions to the density classification problem–When randomness helps computing, Theory Comput. Syst. 53, 223 (2013).
- [48] P. P. B. de Oliveira, J. C. Bortot, and G. M. B. Oliveira, The best currently known class of dynamically equivalent cellular automata rules for density classification, Neurocomputing 70, 35 (2006).
- [49] P. P. B. de Oliveira, On density determination with cellular automata: Results, constructions and directions, J. Cell. Autom. 9, 357 (2014).
- [50] J. Mairesse and I. Marcovici, Around probabilistic cellular automata, Theor. Comput. Sci. 559, 42 (2014).
- [51] A. Bušić, J. Mairesse, and I. Marcovici, Probabilistic cellular automata, invariant measures, and perfect sampling, Adv. Appl. Probab. 45, 960 (2013).
- [52] I. Marcovici, Ergodicity of noisy cellular automata: The coupling method and beyond, in *Pursuit of the Universal–CiE 2016*, Proc. 12th Conference on Computability in Europe, Paris, 2016, edited by A. Beckmann, L. Bienvenu, and N. Jonoska, LNCS 9709 (Springer, Cham, 2016), pp. 153–163.
- [53] I. Marcovici, M. Sablik, and S. Taati, Ergodicity of some classes of cellular automata subject to noise, arXiv:1712.05500 [math.PR].
- [54] R. Fernández, P.-Y. Louis, and F. R. Nardi, Overview: PCA models and issues, in *Probabilistic Cellular Automata*, Emergence, Complexity and Computation Vol. 27, edited by P.-Y. Louis and F. R. Nardi (Springer, Cham, 2018), pp. 1–30.

- [55] J. R. G. Mendonça, Mean-field critical behavior and ergodicity break in a nonequilibrium one-dimensional RSOS growth model, Int. J. Mod. Phys. C 23, 1250019 (2012).
- [56] S. Vigna, xoroshiro+/xorshift\*/xorshift+ generators and the PRNG shootout (2018). http://xoroshiro.di.unimi.it/ (accessed 10 March 2018).
- [57] J. Marro and R. Dickman, Nonequilibrium Phase Transitions in Lattice Models (Cambridge University Press, Cambridge, 1999).
- [58] P. Balister, B. Bollobás, and R. Kozma, Large deviations for mean field models of probabilistic cellular automata, Random Struct. Algor. 29, 399 (2006).
- [59] G. A. Kohring and M. Schreckenberg, The Domany-Kinzel cellular automaton revisited, J. Phys. I **2**, 2033 (1992).
- [60] T. Tomé, Spreading of damage in the Domany-Kinzel cellular automaton: A mean-field approach, Physica A 212, 99 (1994).